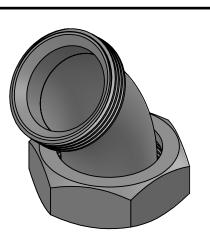
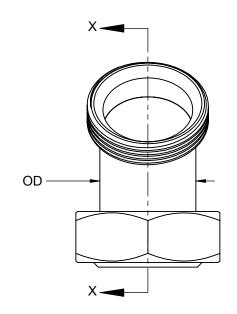
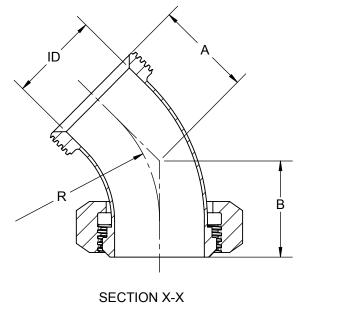
SIZE	Α	В	R	OD	ID
1" - IN	1.3	1.3	1.50	1.00	0.87
1" - MM	34	34	38.1	25.4	22.1
1.5" - IN	1.7	1.7	2.25	1.50	1.37
1.5" - MM	42	42	57.2	38.1	34.8
2" - IN	2.0	2.0	3.00	2.00	1.87
2" - MM	51	51	76.2	50.8	47.5
2.5" - IN	2.4	2.4	3.75	2.50	2.37
2.5" - MM	62	62	95.3	63.5	60.2
3" - IN	2.8	2.8	4.50	3.00	2.87
3" - MM	71	71	114.3	76.2	72.9
4" - IN	3.5	3.5	6.00	4.00	3.83
4" - MM	90	90	152.4	101.6	97.4









PROPRIETARY AND CONFIDENTIAL This drawing is owned by Dixon Valve & Coupling Co. and shall be returned upon demand. It is loaned on condition that it shall not be copied or	$\begin{array}{c} \textbf{DIXON} \overbrace{\text{THE RIGHT CONNECTION}}^{\text{U.S.A.}} \textbf{U.S.A.} \end{array}$		
design detail or concept disclosed herein shall not be used in any way detrimental to or in competition with the owner. If the recipent does not agree	description: Threaded X Plain Bevel seat with Hex NUT 45 Deg elbow		
to the terms of this agreement they shall return this drawing immediately. The information contained in this drawing is subject to change without notice.	MATERIAL(S): 304 STAINLESS		
DO NOT SCALE THIS DRAWING	PART NUMBER: B2P		